Polar Effects in the Reactions of a Series of Substituted Diazodiphenvlmethanes with Tetracyanoethylene in Benzene

By Takumi Oshima, Akiteru Yoshioka, and Toshikazu Nagai,* Institute of Chemistry, College of General Education, Osaka University, Toyonaka, Osaka 560, Japan

The kinetics of the reactions of meta- and para-substituted diazodiphenylmethanes (DDM) with tetracyanoethylene (TCNE) in benzene are reported. The corresponding 1.1-diaryl-2,2,3,3-tetracyanocyclopropanes were produced almost quantitatively and the second-order rate constants k increased with the electron-donating ability of the substituents: the presence of p-OCH₃ and p'-CH₃ groups resulted in the reaction being *ca*. 6.5 × 10³ times faster than for the *m*-Cl substituent. At 30 °C, log $k = -2.67 \sigma^+ - 1.23 (r - 0.989)$. E.s.r. measurements showed the presence of the radical anion of TCNE, though the counter radical cation derived from the diazo-compounds could not be detected. The mechanism of these reactions is discussed on the basis of initial electron transfer from the diazo-compound to TCNE.

THERE is much interest in the decomposition of aliphatic diazocompounds as several different intermediates may be generated depending on the method of decomposition. For example, carbenes¹ can be formed in thermolysis or photolysis, carbenoids² may be produced by employing a metal or metal halide as reagent, and diazonium ions³ (or carbonium ions derived from them) are obtained with protic acids. However, few examples are known at present of the formation of radical cations from diazocompounds. The existence of such radical ions was demonstrated by electrochemical oxidation of diazodiphenylmethane(DDM) in acetonitrile.⁴ On the other hand, chemical decomposition involving radical-ion formation was attempted by several workers using tetraphenylethylene,⁵ electron acceptors,⁶ and copper(II) perchlorate ⁷ as catalyst. We reported previously ⁶ that some diazoalkanes undergo decomposition under the influence of electron acceptors possibly through the derived radical cations. We have also reported⁸ the formation of radical pairs in the systems 9-diazofluorene-(9-DF), 2,3-dichloro-5,6-dicyano-p-benzoquinone (DDQ), and 2,3-dicyano-p-benzoquinone (DCNQ), supported by

observations of electronic absorption and e.s.r. spectra at 77 K.

In this paper, we describe studies on the reactions of meta- and para-substituted DDM with tetracyanoethylene (TCNE) as an electron acceptor and investigate polar effects on the decomposition rates in terms of electron abstraction from the diazo-compounds by TCNE.

RESULTS

E.s.r. Measurements of the Reaction of DDM with TCNE.-When powdered TCNE was dissolved in a benzene solution of DDM and the system degassed, the mixture immediately showed an e.s.r. signal of 11 lines with a spacing of 1.56 G at 20 °C which appears to be identical with the spectrum observed by Phillips and Rowell⁹ for TCNE- (Figure). Changing the solvent from benzene to THF or acetonitrile brought about a change in the signal; only seven lines were discernible in THF, while in acetonitrile a single line was observed (Figure). This reduction and disappearance of the fine structure in polar solvents is attributable to fast electron exchange between TCNE- and neutral TCNE.10 In spite of the appearance of the radical anion of TCNE in benzene, the counter radical cation possibly derived from DDM could not be detected under these conditions.

⁵ C.-T. Ho, R. T. Conlin, and P. P. Gaspar, J. Amer. Chem. Soc., 1976, 98, 302. ⁶ T. Oshima, A. Yoshioka, and T. Nagai, Tetrahedron Letters,

1977, 1789. 7 D. Bethell, K. L. Handoo, S. A. Fairhurst, and L. H. Sutcliffe, J.C.S. Chem. Comm., 1977, 326. ⁸ T. Oshima and T. Nagai, Tetrahedron Letters, 1977, 3715.

⁹ W. D. Phillips and J. C. Rowell, J. Chem. Phys., 1960, 33, 626.

¹⁰ (a) R. L. Ward and S. I. Weissman, J. Amer. Chem. Soc., 1957, **79**, 2086; (b) N. Haran, Z. Luz, and M. Shporer, *ibid.*, 1974, 10 96, 4788.

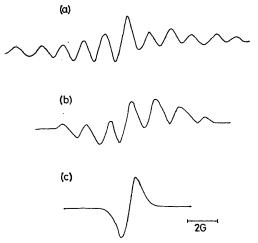
¹ W. J. Baron, M. R. DeCamp, M. E. Hendrick, M. Jones, jun.,

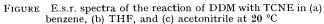
¹ W. J. Baron, M. R. DeCamp, M. E. Hendrick, M. Jones, Jun., R. H. Levin, and M. B. Sohn, in ^c Carbenes, eds. M. Jones, jun., and R. A. Moss, Wiley, New York, 1973, vol. 1, p. 1.
² (a) D. Bethell and K. C. Brown, J.C.S. Perkin II, 1972, 895;
(b) R. G. Salomon and J. K. Kochi, J. Amer. Chem. Soc., 1973, 95, 3300; (c) D. S. Crumrine, T. J. Haberkamp, and D. J. Suther, J. Org. Chem., 1975, 40, 2274.
³ (a) R. A. More O'Ferrall, Adv. Phys. Org. Chem., 1967. 5, 331; (b) D. Bethell and R. D. Howard, J. Chem. Soc. (B), 1968, 430: (c) N. B. Chapman, D. I. Newman, I. Shorier, and H. M.

^{430; (}c) N. B. Chapman, D. J. Newman, J. Shorter, and H. M. Wall, J.C.S. Perkin II, 1976, 847.

⁴ W. Jugelt and F. Pragst, Angew. Chem., 1968, 80, 280.

Polar Effects in Reactions of a Series of meta- and para-Substituted DDM with TCNE in Benzene.—The reactions of

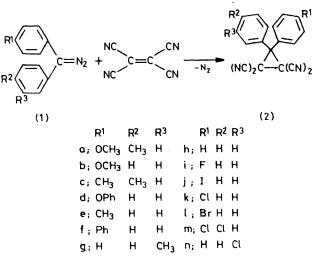




DDM and its *meta-* and *para-substituted derivatives with an* equimolar quantity of TCNE in benzene at room temperature gave nearly quantitatively the corresponding 1,1-diaryl-2,2,3,3-tetracyanocyclopropanes (Table 1).

It was noticed that the disappearance of the colour of the diazo-compounds and the evolution of nitrogen gas were kinetics. The values of the rate constants in benzene at various temperatures are given in Table 2 together with the activation parameters.

From the second-order rate constants k, it can be noted that p-OCH₃ and p'-CH₃ substituents cause a 400-fold increase of the rate compared with the unsubstituted case, while *m*-Cl markedly retarded the reaction. This implies



that the rate-determining step of the reactions is influenced by the electronic character of the diazo-carbon.

	Yi	elds and	physica	l data for I	l,1-diaryl-2,2,3,3-t	etracyanocyclopro	panes (2a—	·n) *	
	R^1	\mathbb{R}^2	R³	Yield			F	Found (%)	a
Compound	(para)	(para)	(meta)	(%)	M.p. (°C)	Formula	С	н	Ν
(2a)	OCH ₃	CH ₃	Н	96	212 - 213	$C_{21}H_{14}N_4O$	74.3	4.2	16.5
(/	-						(74.6)	(4.2)	(16.6)
(2b)	OCH3	Н	н	89	206 - 207.5	$C_{20}H_{12}N_4O$	74.2	3.9	17.3
	-						(74.1)	(3.7)	(17.3)
(2c)	CH_3	CH_3	Н	97	263 - 265	$C_{21}H_{14}N_4$	77.9	4.5	17.2
							(78.2)	(4.4)	(17.4)
(2d)	OPh	Н	н	96	231.5 - 233.5	$C_{25}H_{14}N_4O$	77.9	3.6	14.4
							(77.7)	(3.7)	(14.5)
(2e)	CH_3	Н	н	98	243 - 245	$C_{20}H_{12}N_4$	78.2	4.0	18.1
							(77.9)	(3.9)	(18.2)
(2f)	\mathbf{Ph}	н	Н	93	249.5 - 251.5	$\mathrm{C_{25}H_{14}N_4}$	81.4	3.7	14.8
						a	(81.1)	(3.8)	(15.1)
(2g)	Н	н	CH_3	91	247 - 248	$C_{20}H_{12}N_4$	77.7	3.9	18.1
(**	0-	050 050 1		(77.9)	(3.9)	(18.2)
(2h)	Η	н	Н	97	276—278 ^b	$C_{19}H_{10}N_4$	77.5	3.5	19.1
(31)				01	000 004 5	C II EN	(77.5)	(3.4)	(19.0)
(2i)	\mathbf{F}	Н	н	91	233 - 234.5	$C_{19}H_9FN_4$	72.6	3.0	17.8
(0))	-		тт	05	014 045	C II IN	$\begin{array}{c} (73.1) \\ 54.3 \end{array}$	$(2.9) \\ 2.2$	$(17.9) \\ 13.5$
(2j)	I	н	н	95	244 - 245	$C_{19}H_9IN_4$	(54.3)	$(2.1)^{2.2}$	(13.3)
(01.)	C1	ττ	н	94	236 - 238	C ₁₉ H ₉ ClN ₄	(34.3) 69.7	(2.1) 2.8	17.1
$(2\mathbf{k})$	C1	Н	п	94	200-208	$C_{19} \Pi_9 C \Pi_4$	(69.4)	(2.8)	(17.0)
(a))	Br	н	Н	92	249 - 250	C ₁₉ H ₉ BrN ₄	61.4	2.4	15.1
(21)	Di	п	п	92	249-200		(61.1)	(2.4)	(15.0)
(2m)	Cl	Cl	н	93	278 - 280	C ₁₉ H ₈ Cl ₂ N ₄	62.6	2.4	15.4
(211)	CI	C1	**	5.5	210 200	019118012114	(62.8)	(2.2)	(15.4)
(2n)	н	н	C1	94	240.5 - 242.5	C ₁₉ H ₉ ClN ₄	69.9	2.7	16.9
(211)			01	51	210.0 212.0	~ 19~~9~11 4	(69.4)	(2.8)	(17.0)
							()	()	()

 $\label{eq:TABLE 1} TABLE \ 1 \\ Yields and physical data for 1,1-diaryl-2,2,3,3-tetracyanocyclopropanes (2a-n) *$

" Required values in parentheses. ^b Lit.,¹³ 276-278 °C.

* I.r., n.m.r., and mass spectral data are given in Supplementary Publication No. SUP 22352 (3 pp.). For details of Supplementary Publications see Notice to Authors No. 7 in J.C.S. Perkin II, 1977, Index issue.

DISCUSSION

much accelerated by introducing electron-donating substituents in the *meta-* or *para-*positions of the aromatic rings of the diazo-compounds. In order to estimate this tendency in more detail, the reactions were followed spectrophotometrically, and were found to obey clean second-order

Reactions of diazoalkanes with TCNE have already been carried out using diazomethane,¹¹ ethyl diazo-

¹¹ J. Bastus and J. Castells, Proc. Chem. Soc., 1962, 216.

1285

acetate,¹² and DDM,¹³ and gave respectively 3,3,4,4tetracyano-1-pyrazoline, 4-ethoxycarbonyl-5-tricyanovinyl-1,2,3-triazole, and 1,1-diphenyl-2,2,3,3-tetracyanocyclopropane. Because of the absence of a systematic study, however, the mechanisms of these reactions have not been well elaborated. Here, we shall limit our discussion to the mechanism of the reaction of diazodiarylmethanes with TCNE.

The presence of the radical anion of TCNE in the present systems seems to result from initial electron transfer from the diazo-compounds to the electron acceptor, though the corresponding counter radical cation could not be detected under our experimental conditions. This view is supported by the fact that DDM underwent decomposition under the influence of chloranil, which has a smaller electron affinity than TCNE,¹⁴ and produced dimethoxydiphenylmethane in the presence of methanol, this product arising from the

suggest that the charge-transfer complexes are stable only in non-ionizing solvents such as Nujol, otherwise the complexes, even if formed, quickly change to the electron-transfer species; *i.e.*, radical ions.

Jugelt and Pragst ¹⁵ studied the electrochemical oxidation of DDM and its derivatives in which process the radical cations of the diazo-compounds are the products, and found a linear dependence between the polarographic half-wave potentials of the compounds investigated and the substituent constants σ^+ . They also obtained a linear correlation between the half-wave potentials and the logarithmic rate constants of the decomposition of the diazo-compounds with benzoic acid. This linear relation supported the view that both the potentialdetermining step of the electrochemical oxidation and the rate-determining proton transfer occur at the diazocarbon atom.

It is interesting to examine the present systems from

TABLE 2

Second-order rate constants k (l mol⁻¹ s⁻¹) and activation parameters for the reactions of the substituted DDMs (1a—n) with TCNE in benzene

		$10^{2}k$		$\Delta H^{\ddagger}/$	$\Delta S^{\ddagger}/$	
	30 °C	40 °C	50 °C	kJ mol ⁻¹	J mol ⁻¹ K ⁻¹	
(la)	$3\ 830\pm 30$					
(1b)	605 ± 12					
(1c) (1d)	${330\pm4}\over{83.8\pm1.3}$	140 + 4	200 + 5	34.1 ± 0.5	-134 + 2	
(1e)	63.0 ± 1.5 63.0 + 1	110 ± 1 111 ± 4	156 + 3	34.1 ± 0.4	-136 ± 3	
(1f)	19.7 ± 0.3	36.2 ± 0.4	$57.2 ~{ar \pm}~ 0.3$	41.6 ± 0.5	$-121~\pm~3$	
(1g)	17.5 ± 0	32.7 ± 0.6	49.5 ± 1.5	39.7 ± 0.5	-128 ± 2	
(1h) (1i)	$\begin{array}{r} 9.72 \pm 0.08 \\ 6.43 + 0.04 \end{array}$	$\begin{array}{c} 17.0 \pm 0.3 \\ 11.5 \pm 0.25 \end{array}$	$\frac{26.8 \pm 0.5}{18.2 \pm 0.2}$	$\begin{array}{r} 39.2 \pm 0.8 \\ 40.0 \pm 0.8 \end{array}$	$^{-135} \pm 3 \\ ^{-135} + 3$	
(11) (1j)	2.85 ± 0.04	4.63 ± 0.05	7.72 ± 0.03	37.4 ± 0.3	-150 ± 2	
$(\mathbf{l}\mathbf{k})$	2.40 ± 0.02	4.55 ± 0.01	6.70 ± 0.2	$\textbf{44.2} \stackrel{-}{\pm} \textbf{0.7}$	$-130\stackrel{-}{\pm}3$	
(11)	2.23 ± 0.07	4.17 ± 0.05	6.78 ± 0.03	$rac{45.2 \pm 0.6}{10.5 \pm 0.4}$	-127 ± 4	
(lm)	0.697 ± 0.004	$\begin{array}{r} 1.30 \pm 0.03 \\ 0.927 \pm 0.005 \end{array}$	$\begin{array}{r} 2.15 \pm 0.03 \\ 1.33 \pm 0.04 \end{array}$	$\begin{array}{r} 43.5 \pm 0.4 \\ 31.2 \pm 0.5 \end{array}$	${-142 \pm 5 \atop -184 + 6}$	
(ln)	0.583 ± 0.014	0.927 ± 0.005	1.33 ± 0.04	31.2 ± 0.3	-104 ± 0	

radical cation of DDM as previously reported.⁶ Further, DCNQ, which is also known to be a weaker electron acceptor ¹⁴ than TCNE, decomposed the relatively stable diazo-compound 9-DF at room temperature, and an e.s.r. signal probably due to the radical cation of 9-DF along with the radical anion of DCNQ was observed.⁸ From these results, it seems reasonable that TCNE, which is a stronger electron acceptor than the compounds described above, more easily causes electron abstraction from the diazo-carbon, the position of the maximum electron density, than does chloranil or DCNQ.

Before electron transfer from the diazo-compounds to TCNE, charge-transfer complexes might exist as transient species. However, any new absorption other than those of both components could not be detected in the electronic absorption spectra in benzene. By contrast, in measurements in Nujol mulls of high concentrations, 9-DF showed a new broad band with a peak at 620 nm due to a charge-transfer complex, but DDM evolved nitrogen gas when mixed with TCNE in this medium. These facts this viewpoint, because the initial electron abstraction from the diazo-compounds by TCNE is presumed to be rate determining. It was found that the correlation is better when log k is plotted against σ^+ than against σ . In the normal Hammett treatment, large apparent deviations were observed for (1a and b) which have strong electron-donating substituents. For disubstituted DDM the σ^+ values used are the sums of the σ^+ values for the two substituents. A least squares treatment of these results (for 30 °C) yielded equation (1). A moderately

$$\log k = -2.67 \,\,\sigma^+ \, -1.23 \,\,(r \, -0.989, \, n14, \, s \, 0.07) \quad (1)$$

good fit was also obtained with similar values as for 30 °C when this treatment was applied to results at 40 and 50 °C [equations (2) and (3), respectively]. The existence

$$\log k = -2.78 \,\sigma^+ - 0.98 \,(r - 0.967, n \, 11, s \, 0.15) \quad (2)$$

 $\log k = -2.74 \,\sigma^{+} - 0.79 \,(r - 0.966, n \, 11, s \, 0.16) \quad (3)$

of a better correlation with the substituent constants σ^+ and the very large negative ρ value indicate that polar resonance structures such as (I)—(III) might contribute

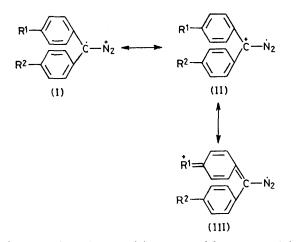
¹⁴ G. Briegleb, Angew. Chem., 1964, 76, 326.

R. Scribner, G. Sauser, and W. Prichard, J. Org. Chem., 1960, 25, 1440.
 J. E. Fraz, R. K. Howe, and H. K. Peal, J. Org. Chem., 1976,

¹³ J. E. Fraz, R. K. Howe, and H. K. Peal, J. Org. Chem., 1976, 41, 620.

¹⁵ W. Jugelt and F. Pragst, *Tetrahedron*, 1968, **24**, 5123.

to stabilization of the transition state. Furthermore, the sensitivity of the rates to solvent polarity * supports



the intervention of a transition state with an appreciable charge development (Table 3). In fact, an electron-

TABLE	3
-------	---

Rate constants k ($1 \mod^{-1} s^{-1}$) of the reaction of DDM with TCNE in several solvents at 30 °C

Solvent	$10^{2}k$
Dichloromethane	195 ± 5
1,2-Dichloroethane	162 ± 1
Acetonitrile	26.8 ± 0.3
Diethyl ether	19.3 ± 0.3
Benzene	9.72 ± 0.08
Ethyl acetate	5.00 ± 0.03
Dioxan	2.50 ± 0.11
Tetrahydrofuran	2.23 ± 0.02

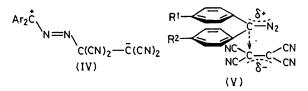
transfer mechanism has been proposed to explain the high dependence upon the polarity of the solvent in the 1,2-cycloaddition reactions of TCNE with a number of donor alkenes such as p-methoxystyrene,¹⁷ where acceleration greater than expected from the solvent polarity in dichloromethane and 1,2-dichloroethane was found. This was also the case in our system.

For diazomethane it has been postulated that the 1,3dipolar cycloaddition with TCNE gives a pyrazoline¹¹ which is easily transformed into 1,1,2,2-tetracyanocyclopropane. On the other hand, for diaryldiazomethanes the solvent effects, the magnitude of ρ , and the correlation with σ^+ almost certainly rule out a concerted 1,3-dipolar cycloaddition for which correlations 18a-d are with σ and yield small ρ values, e.g. in the addition of substituted phenyl azides to maleic anhydride ($\rho - 0.8$) and N-phenylmaleimide ($\rho - 1.1$).^{18d} By contrast, a twostep mechanism through the zwitterion intermediate (IV), resulting from nucleophilic attack of the terminal

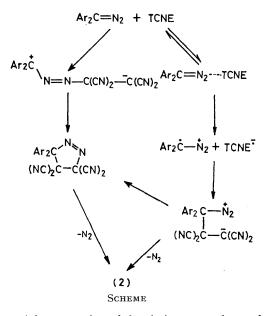
* A simple relationship was not anticipated: retardation in THF and dioxan may be due to the formation of charge transfer complexes with TCNE.¹⁶ Details of these results will be discussed elsewhere.

¹⁶ D. F. Ilten and M. Calvin, J. Chem. Phys., 1965, 42, 3760.

 ¹⁷ E. M. Kosower, Progr. Phys. Org. Chem., 1965, **3**, p. 123.
 ¹⁸ (a) P. K. Kadaba and T. F. Colturi, J. Heterocyclic Chem., 1969, **6**, 829; (b) M. K. Meilahn, B. Cox, and M. E. Munk, J. Org. Chem., 1975, 40, 819: (c) R. Sustmann, Tetrahedron Letters, 1974, 963; (d) R. Huisgen, G. Szeimies, and L. Möbius, Chem. Ber., 1967. 100, 2494. nitrogen of the diazoalkane on TCNE, fits our results. However, to our knowledge, such nucleophilic behaviour of the terminal nitrogen is rarely found, although electrophilic attack is known for the reaction with phosphine.¹⁹ Furthermore, if this were true, the reaction would not require such a high degree of order in the transition state as expected from the large negative entropies of activation (ΔS^{\ddagger}). These values are appropriate to a concerted process.18b,20



The electron-transfer mechanism sufficiently explains the problem in view of the highly ordered transition state (V) where the molecules are probably oriented in two separate planes to maximize the overlap between DDM and TCNE as in Diels-Alder reactions.²¹ The failure to detect DDM⁺ in the e.s.r. measurements does not support the electron-transfer mechanism; however the possibility that the radical is too unstable to be detected compared with TCNE⁻ should be considered. Bethell et al.⁷ observed no signal assignable to DDM⁺ in the decomposition of DDM with $Cu(ClO_4)_2$ above 0 °C. In addition, DDM⁺ is known to react with further DDM in a chain process yielding tetraphenylethylene in the absence of additive.^{4,7} The corresponding olefins were not isolated in our case and this seems to be the result of



the essential suppression of the chain process by preferential collapse with TCNE7. Taking into account these considerations, the reaction probably proceeds by an ¹⁹ H. J. Bestmann, O. Klein, L. Göthlich, and H. Buckschewski, Chem. Ber., 1963, 96, 2259.

 R. Huisgen, Angew. Chem. Internat. Edn., 1963, 2, 633.
 R. B. Woodward and R. Hoffmann, Angew. Chem., 1969 81, 797

initial rate-determining electron transfer from the diazoalkanes to TCNE, followed by collapse of the radical ion pair to give the zwitterion or the pyrazoline from which nitrogen is lost yielding the related cyclopropane, though the participation of the two-step mechanism through (IV) can not be fully ruled out (Scheme).

EXPERIMENTAL

N.m.r. spectra were obtained with a Varian EM-360 instrument. I.r. spectra were recorded with a Hitachi 215 grating i.r. spectrophotometer. E.s.r. spectra were observed with a JEOL JES-NE2X instrument. Preliminary e.s.r. measurements of the system TCNE-benzophenone azine in benzene showed no signal indicating that TCNE does not abstract an electron from the azine, the most probable impurity in DDM.

Materials .- Benzene was dried over sodium and fractionated. TCNE was prepared by the method of Carboni²² and purified by sublimation at least three times, m.p. 200 °C. Diaryldiazomethanes were synthesized from the corresponding hydrazones by oxidation with yellow mercury(II) oxide by a procedure analogous to that described by Smith and Howard.23 The crystalline diazo-compounds were recrystallized from ether or light petroleum, and the oils were ascertained not to contain hydrazones by n.m.r. measurements. The diazo-compounds prepared and some of their physical properties are listed in Table 4.

statically controlled cell-holder of a Hitachi 323 spectrophotometer. The reaction was initiated by rapid addition of the requisite volume of the diazo-compound solution (ca. 10^{-2} M), preheated in the bath to the same temperature as the cell-holder. In the case of (1a), because of the very rapid decomposition, it was necessary to follow the reaction with a Union SM-401 spectrophotometer by using a highly dilute solution (ca. 10⁻³M) preheated at 30.0 °C. No appreciable change of temperature of the mixture was observed during the short reaction period (40 s). The change in optical density of the mixture at the wavelength of the absorption maximum of the diazo-compound was followed continuously over at least two half-lives for (1a-l) and one half-life for (1m and n). The second-order rate constants (k) were determined graphically from plots of $\left[\frac{1}{a-b}\right]\ln\left[\frac{b(a-x)}{a-b}\right]$ a/(b-x)] against time, where a, b, and x are the concentrations of TCNE, the diazo-compound, and the product, respectively. In all cases excellent straight lines were obtained and rate constants (usually 2-4 determinations) were reproducible to within $\pm 5\%$.

Product Analyses .--- In benzene solution (10 ml), diazocompound (200 mg) and an equimolar quantity of TCNE were mixed at room temperature and the solution was shaken to dissolve TCNE completely. Evolution of nitrogen gas was vigorous for (la---i) with accompanying precipitation of the cyclopropane products, moderate for (1j-l), and slow for (1m and n). The mixtures were still allowed to stand for 1 h for (1a-i), 6 h for (1j-l), and overnight for (1m and

	Physical properties of substituted DDMs $(la-n)$ $(XC_6H_4)(YC_6H_4)CN_2$						
	Х	Y	M.p. (°C)	Lit. m.p. (°C)	Ref.	$\lambda_{max.}(C_6H_6)/nm$	ε
(1a)	4-OCH ₃	4-CH ₃	75 - 76			544	91
(Ib)	4-OCH ₃	Н	55 - 56	56	24	527	98
(lc)	4-CH ₃	4-CH ₃	102 - 103	100101	25	538	89
(1d)	4-OPh	н	53 - 54			531	102
(le)	4-CH ₃	Н	55 - 56	53 - 55	26	532	102
(1f)	4-Ph	Н	118-119	118 - 120	24	529	140
(1g)	3-CH ₃	Н	Oil			528	98
(1h)	н	Н	29 - 30	29	25	527	102
(1i)	4-F	Н	34 - 36	34 - 35	27	529	86
(1j)	4-1	Н	Oil			525	78
$(\mathbf{l}\mathbf{k})$	4-Cl	Н	31 - 33	26-27	28°	526	104
(11)	4-Br	Н	35 - 36	39—41	27	524	81
(1m)	4-C1	4-Cl	105 - 106	70	25	524	120
(ln)	3-C1	Н	Oil			520	84

TABLE 4

Kinetic Measurements.—Solutions for kinetic experiments were prepared separately just before use in a volumetric flask with a stopper. TCNE solution (ca. $10^{-2}M$) was introduced into a stoppered quartz optical cell (10 mm) and kept at the given temperature (± 0.05 °C) in a thermo-

²² R. A. Carboni, Org. Synth., 1963, Coll. Vol. IV, 877.

²³ L. I. Smith and K. L. Howard, Org. Synth., 1955, Coll. Vol. III, 351.
 ²⁴ W. Kirmse and L. Horner, Annalen, 1959, 625, 34.
 ²⁴ W. Kirmse and L. Horner, *Annalen*, 1959, 625, 34.

²⁵ D. Bethell and J. D. Callister, J. Chem. Soc., 1963, 3801.

n). For (1j-n) crystalline products were formed on concentration of the solution. Samples for analysis were prepared by recrystallization from benzene, and structures were confirmed by i.r., n.m.r., and mass spectra and elemental analyses.

[7/2083 Received, 28th November, 1977]

²⁶ H. Staudinger and J. Goldstein, Ber., 1916, 49, 1923.

²⁷ D. Bethell, M. R. Brinkman, J. Hayes, and K. McDonald, J.C.S. Perkin II, 1976, 966.

²⁸ D. Bethell and J. D. Callister, J. Chem. Soc., 1963, 3808.